

Brief Review

The history of Avocado in Israel had started an hundred years ago when the first few seedlings were planted in a French monastery near Jerusalem (1908).

Planting of first commercial orchards had done only on the 6th decade of the 20ty century.

Since those days, over the last fifty years the Avocado industry grown up and standing well on its both legs: one is 'Export' with around 2/3 of the total production, the other one is 'Domestic Market' with about 1/3 of the production.

Western Europe is the main market for the Israeli export while the eastern markets are just doing their first steps. As a whole, there is huge room to market every supplied quantity.

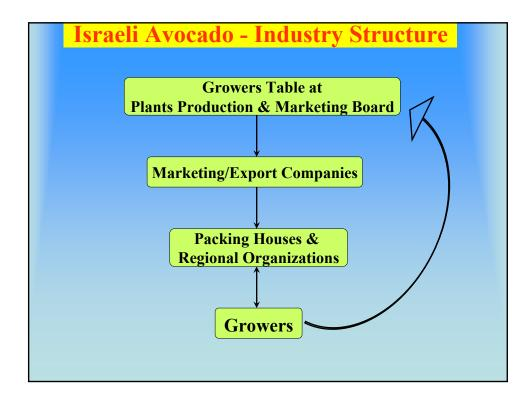
Total crop in the season of 2006/7 was counted as 92,000 tons from a bearing area of 4,500 Ha.

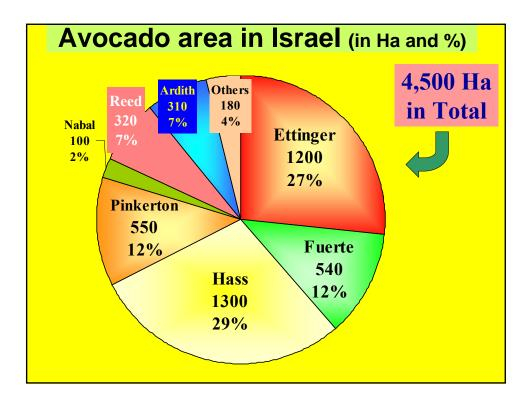
Avocado is prosperous business in Israel with optimistic view on the years to come. New plantations are joining steadily, aiming to double the area till 2020.

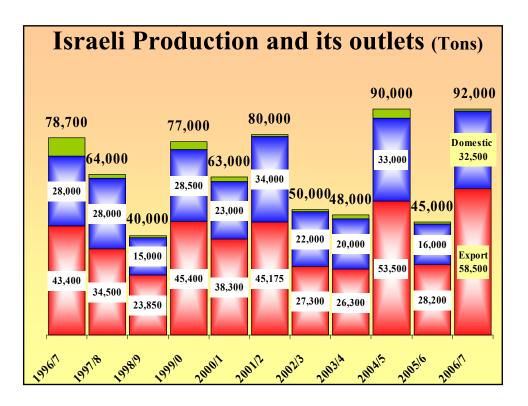
Few hundreds satisfied growers have a strong basis to look at bright horizon.

<u>Historical points</u>

- **1908** First few seedlings arrived to Israel, to a French monastery near Jerusalem
- 1924 Planting of first grafted plants (Fuerte) by P.I.C.A
- **1930-40** Experimental plots in governmental farms and agricultural schools. Starting in the coastal area, and later in the midland valleys
- **1937** By identifying resistant rootstocks for high concentration of lime in the soil as well as to water salinity, enabled expanding planting in other areas
- 1950-60 Planting of first commercial orchards
- **1960** First year of export to Europe (98 tons)







Israeli	i Expor				
					58,465
			53,430		7,470 13%
45,677			7,768 15%		8,530 15%
5,128 11% 8,047 18%			8,725 16%		
0,047 1878	27,295	26,300		28,200	
	4,339 3,936	2,171 4,248	25.005	3,224 5,343	Agrexco "Carmel"
32,502 71%			35,985 67%		41,442
/ 1 70	19,020 70%	19,768 75%		19,393 69%	71%
2001/2	2002/3	2003/4	2004/5	2005/6	2006/7



Greens & Hass - (tons + %) - ירוקים והאס									
24% 6,666	29% 8,629	26% 4,686	Hass 29% 5,352	30% 10,211	19% 3,493	סאה 28% 10,976			
76% 21,046	71% 21,078	74% 13,165	Greens 71% 13,225	70% 23,395	81% 14,512	פיקורי 72% 27,752			
2000/1	2001/2	2002/3	2003/4	2004/5	2005/6	2006/7			



