

Avocado Tree Growth Cycle

Simon Newett



Jonathan Dixon



This session

- •What is a growth cycle?
- •Why are growth cycles important?
- •The dynamic nature of the growth cycle
- •How you can use it as a powerful management tool
- Case studies
- Interactive discussion







Tree Growth Cycle (Phenology)

•Crop phenology is simply the seasonal change in growth that occurs over a reproductive cycle

•With tree crops it is an annual cycle

•Once identified it gives the opportunity to recognise competitive interactions between various components of the tree

•It can be developed and used as a management tool





Avocados Have A Predictable Annual Cycle



... flowering

...fruit maturation



... fruit set



Dr. A.W. Whiley



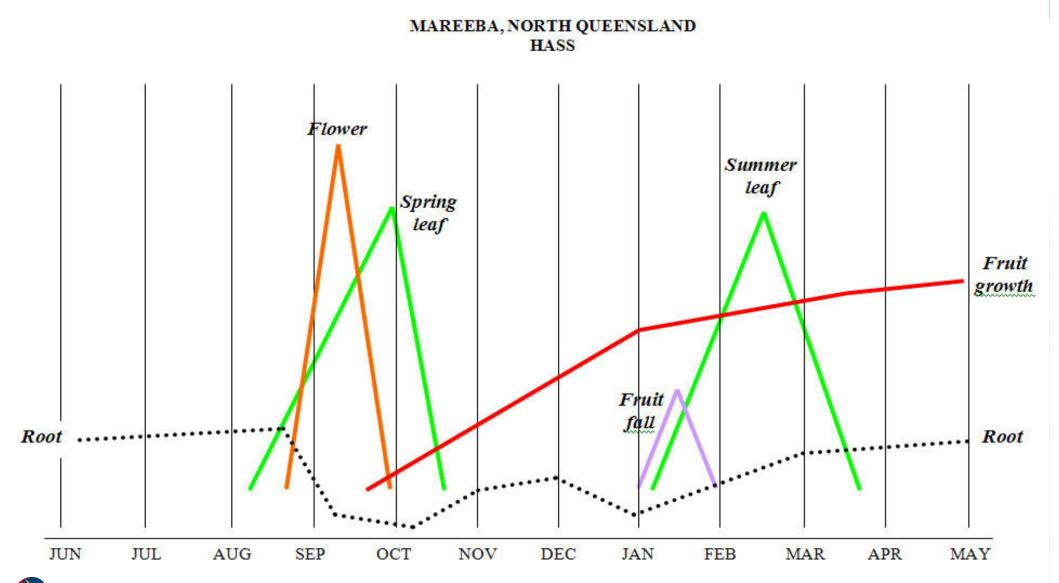


...root growth

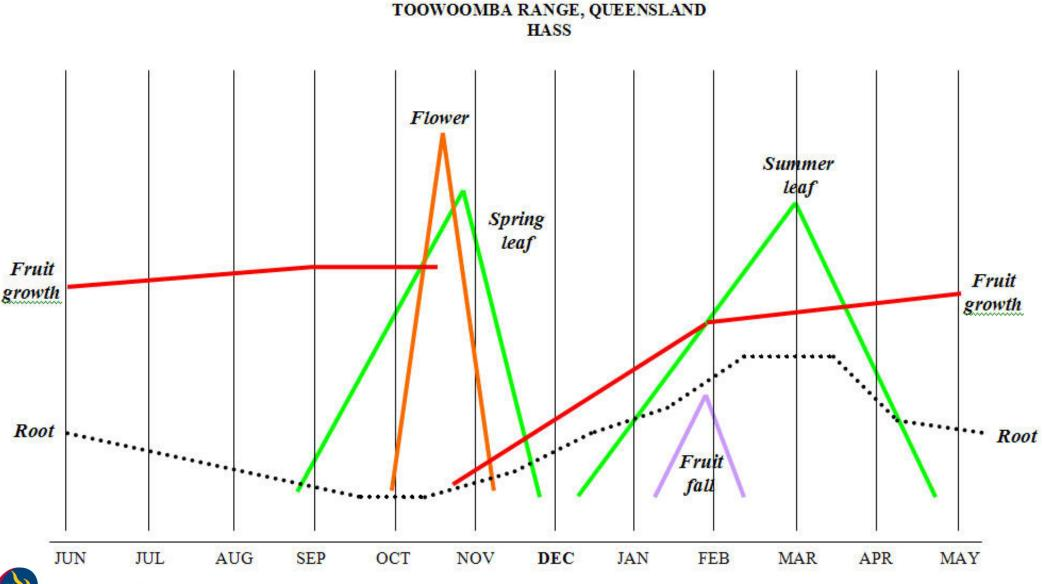


...shoot growth

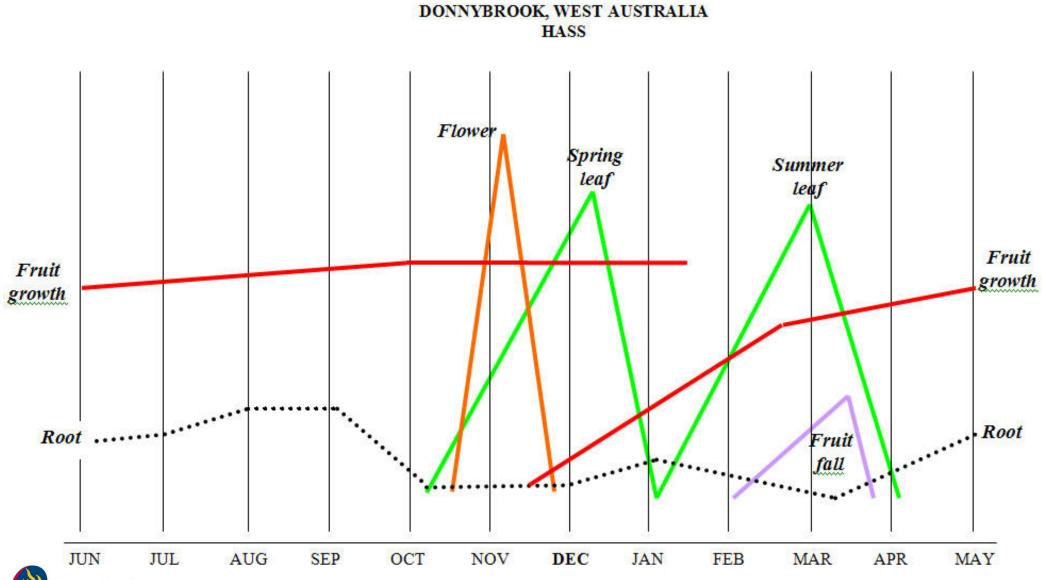






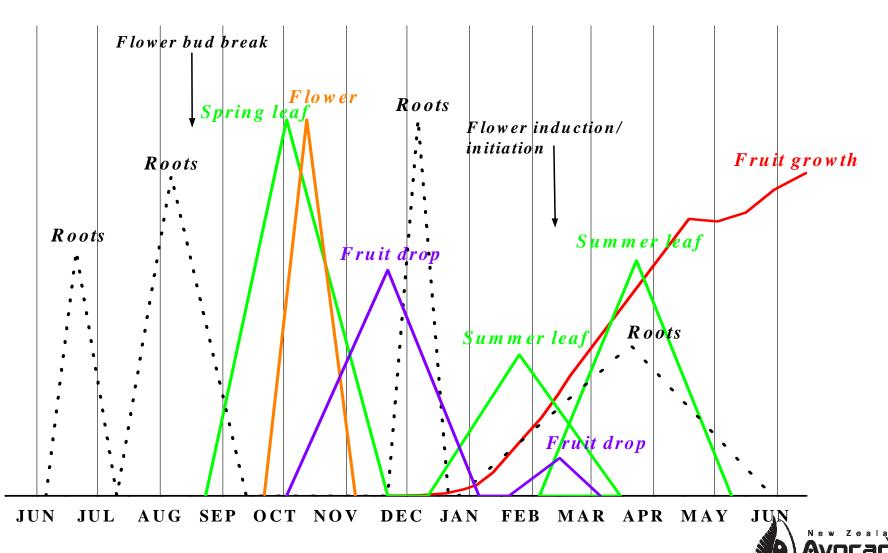


Queensland Government



Queensland Government

BAY OF PLENTY, NEW ZEALAND



Why is the Avocado Tree Growth Cycle Important?

•Best timing of management activities oFertiliser, Phytophthora control, Water

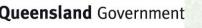
•Gives an understanding of what may happen when there are problems

e.g., Late hanging fruit can alter the flowering, growth flushes and starch in the tree

•Greater understanding of how the tree grows

•Lead to greater grower innovation in tree management







Photos of the same tree October 2007 and 2008



The Two Year Growth Cycle

- Why two years?
- •The timing of phenological events can change from year to year
- •The strength of the phenological event can also depend on what has happened in the previous year
- •It is cumulative influences in the previous two years that determine the crop that is harvested







Flower Induction/Initiation on Spring flush

<u>Orchard</u>	<u>Time</u>	Previous crop
One	April	Regular
Two	early February	Off year
Three	early March	Off 2 years

As much as six weeks difference between orchards
Could affect timing of fertiliser and pruning

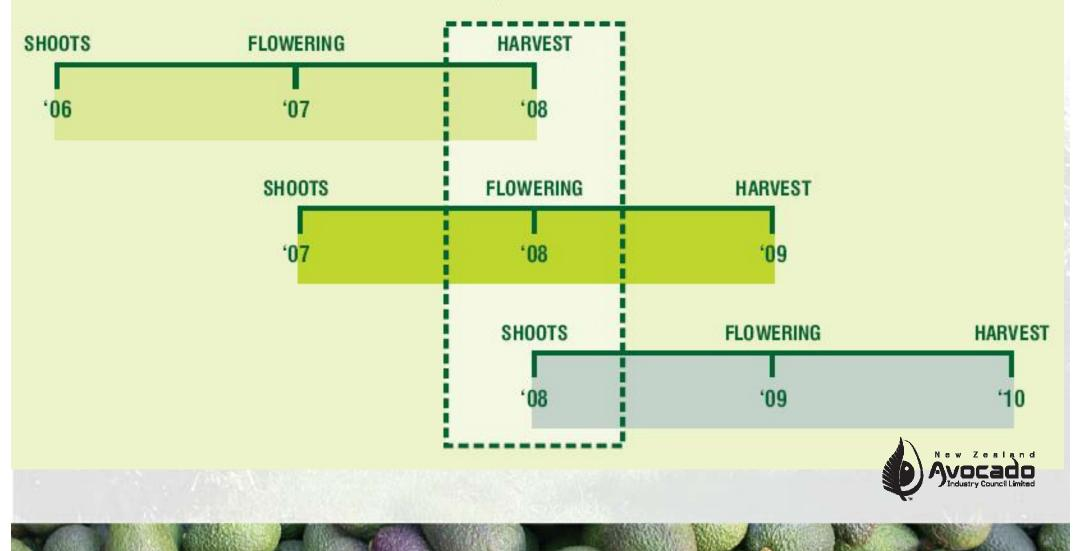
Source: NZ Annual Research Report 2006





Three threads come together

General timeline for fruit production from shoots to harvest.



Alternate Bearing Cycle



Avocado Tree Phenology Chart

This chart shows the general avocado tree phenology over one complete alternate bearing cycle under New Zealand conditions.

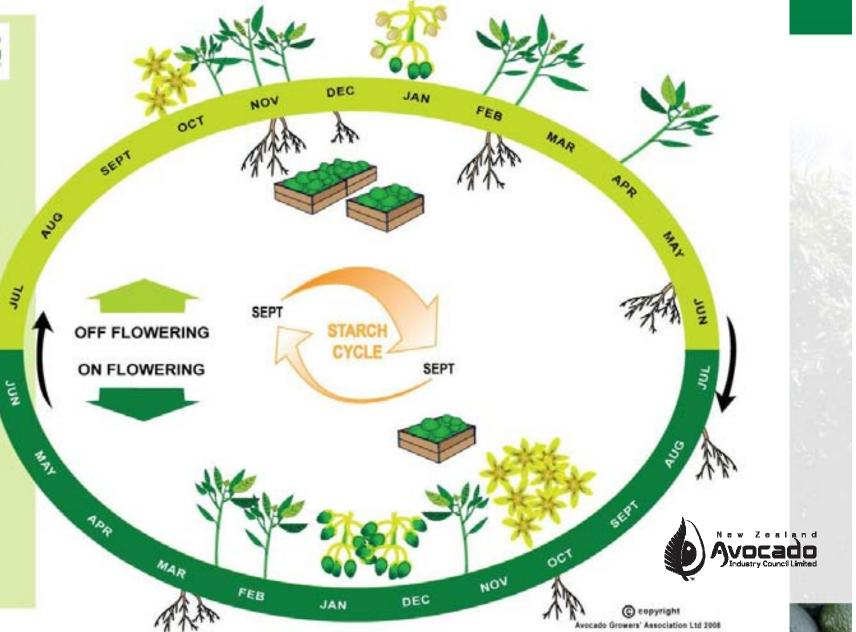
There are major differences in tree growth, flowering and the amount of truit to harvest in each year.

Key points:

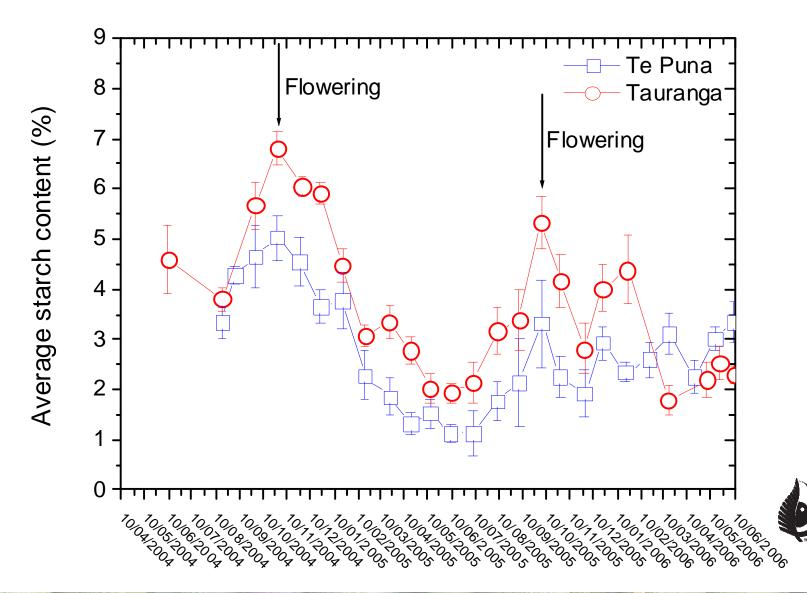
In the 'off flowering year a large crop is harvested but flowering and fruit set are poor. Shool growth is strong. Starch is built up.

In the 'on' flowering year a small crop is harvested but flowering and fruit set are very good. Shoot growth is weak. Starch is not built up.

Breaking the alternate bearing cycle requires intervention so the trees in the 'on' flowering year have fewer flowers and grow more shoots than would be usual.



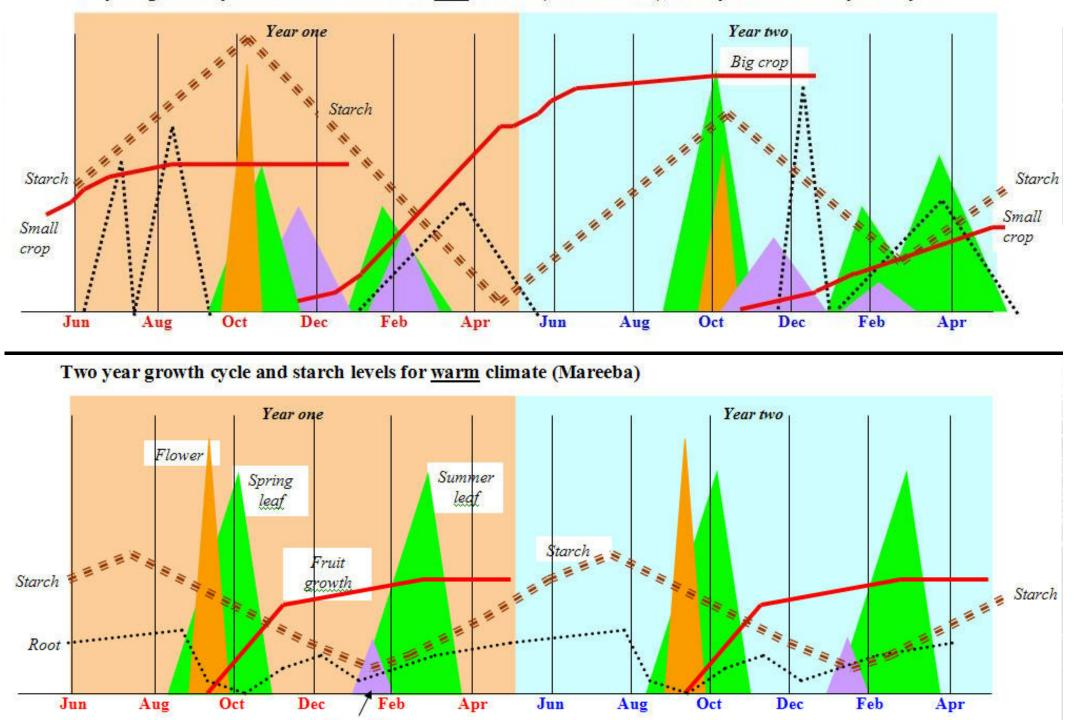
The Starch Cycle



cado

Industry Council Limited

—]



Two year growth cycle and starch levels for cold climate (New Zealand), "on" year followed by "off" year

Fruit fall

Achieving The Right Balance

•Correct timing will help you achieve the optimum balance between:- leaf growth – fruiting - root growth •This balance will achieve:-•good fruit set, but also . . . adequate leaf canopy ("the factory") and root growth ("raw materials supply route") to feed the fruit and set the tree up for the next year





The Concept Of The "Sink"

When part of the plant (e.g. fruit) is actively growing it acts as a "sink" for resources such as sugars, water, minerals, chemicals . . .
Whilst this part of the tree is the primary "sink" it takes priority over other parts of the tree in attracting these resources







Some Management Practices

Where Correct Timing In Relation To The Growth Cycle Is Critical . . .

- •Water
- Phosphorous acid
- Calcium
- •Sunny®
- Cincturing

- Nitrogen
- Minimal nitrogen (NZ?)
- Boron





Case Studies

Timing of phosphorous acid
Timing of calcium fertiliser
Timing of SUNNY[®]

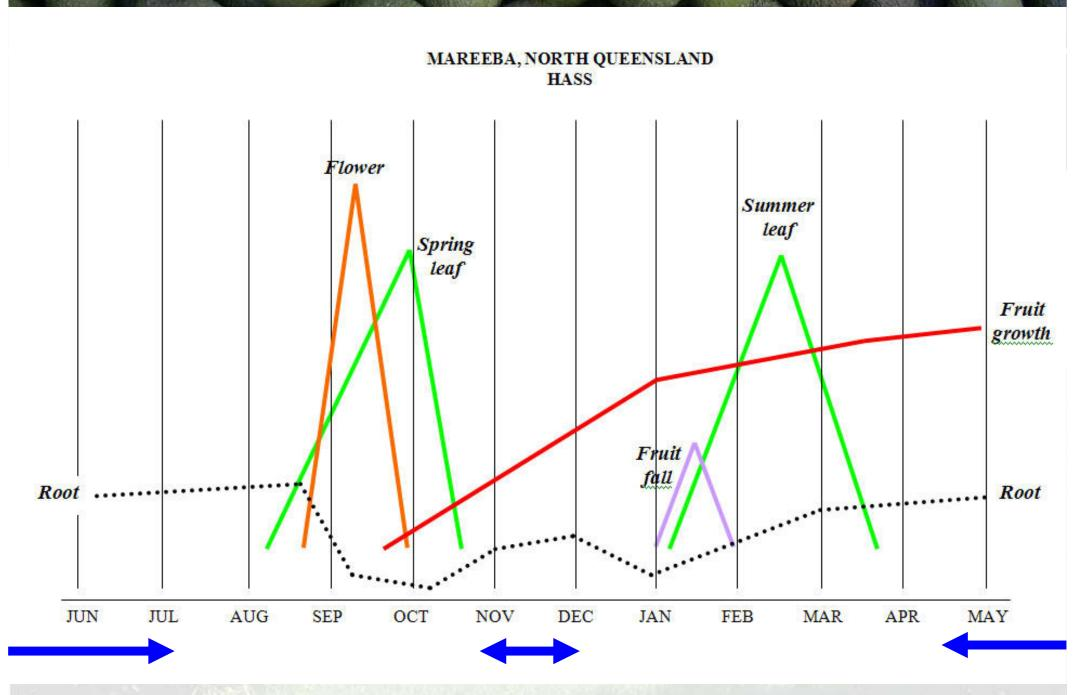




CORRECT TIMING OF PHOSPHOROUS ACID APPLICATION

- •Refer to the growth cycle and look for when the roots are the primary "sink"
- •Roots are a strong "sink" when there is little leaf, flowering or fruit development taking place
- •Generally two opportunities per year, one is better than the other
- •Other points to consider:
 - Potential phytotoxicity of phosphorous acid to feeder roots
 MRLs in fruit





Critical application times for phosphorous acid for *Phytophthora* root rot control

Calcium Fertiliser Application For Optimising Fruit Content

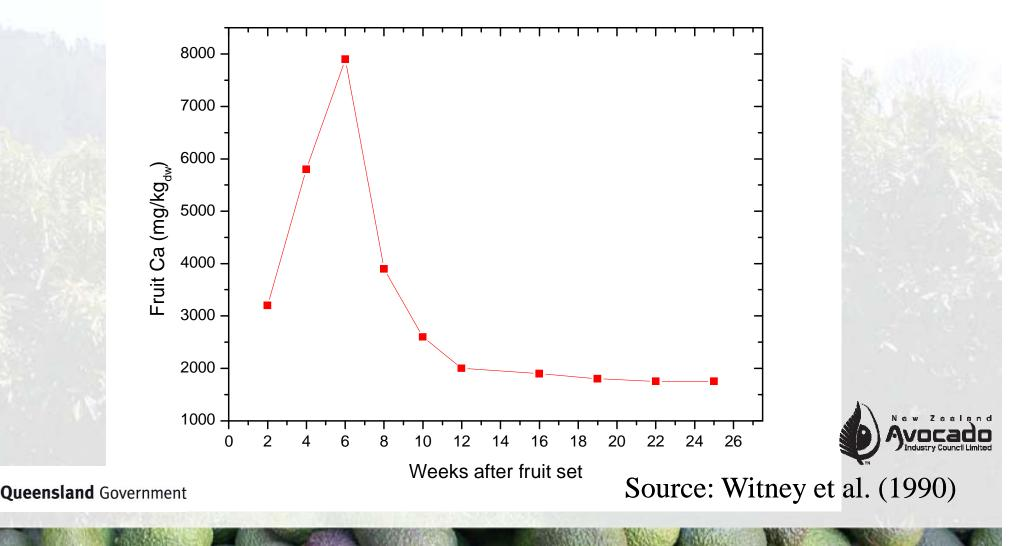
- •Refer to the growth cycle and look for when the fruit is the primary "sink"
- •Calcium is taken up via the water stream and distributed in the plant wherever water goes
- •Fruit have stomata for about the first 6-8 weeks of their development, then they close up permanently forming the lenticels

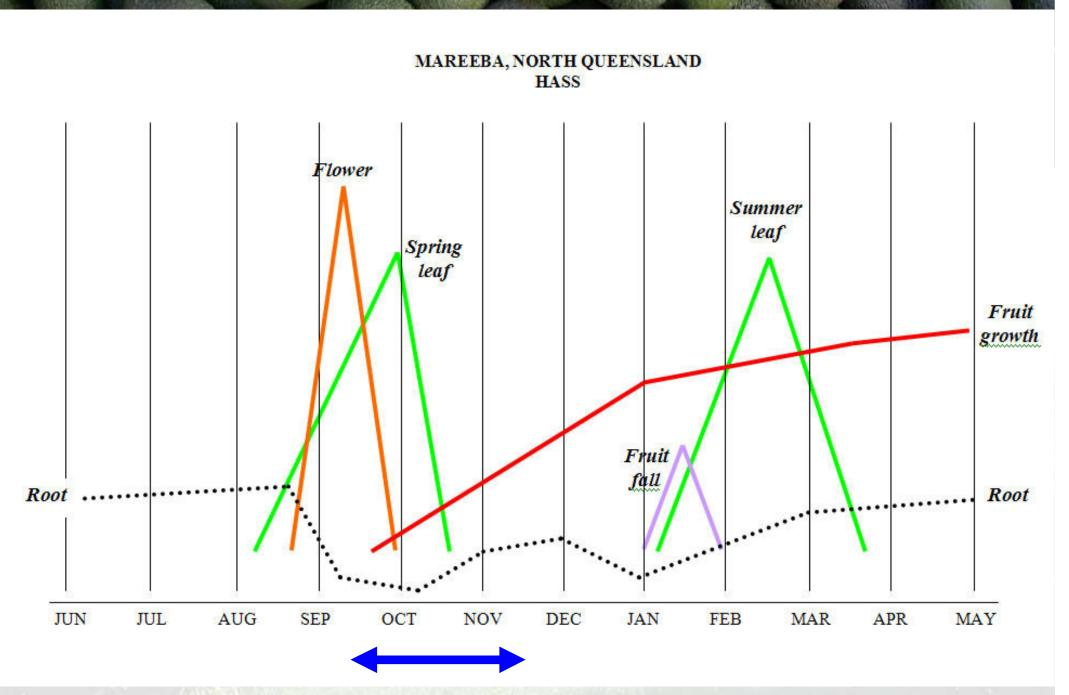
•Whilst the stomata in the fruit are still open water moves through the fruit depositing calcium there – this is therefore the most critical time for accumulating calcium in fruit





Uptake Of Calcium Into Fruit





Critical time to have adequate calcium available in the soil solution

Correct Timing Of Sunny[®] For Improving Fruit Set And Size

There is a fine balance at flowering time between
resources being directed towards fruit set or leaf growth
Excessive nitrogen in the plant at this time can swing the balance in favour of vegetative growth at the expense of fruit set

Sunny[®] is a plant growth substance that suppresses shoot growth and swings the balance towards fruit set
Refer to the growth cycle and consider the turning point for this resource allocation





FRUIT vs. SHOOT competition



FRUIT vs. SHOOT competition

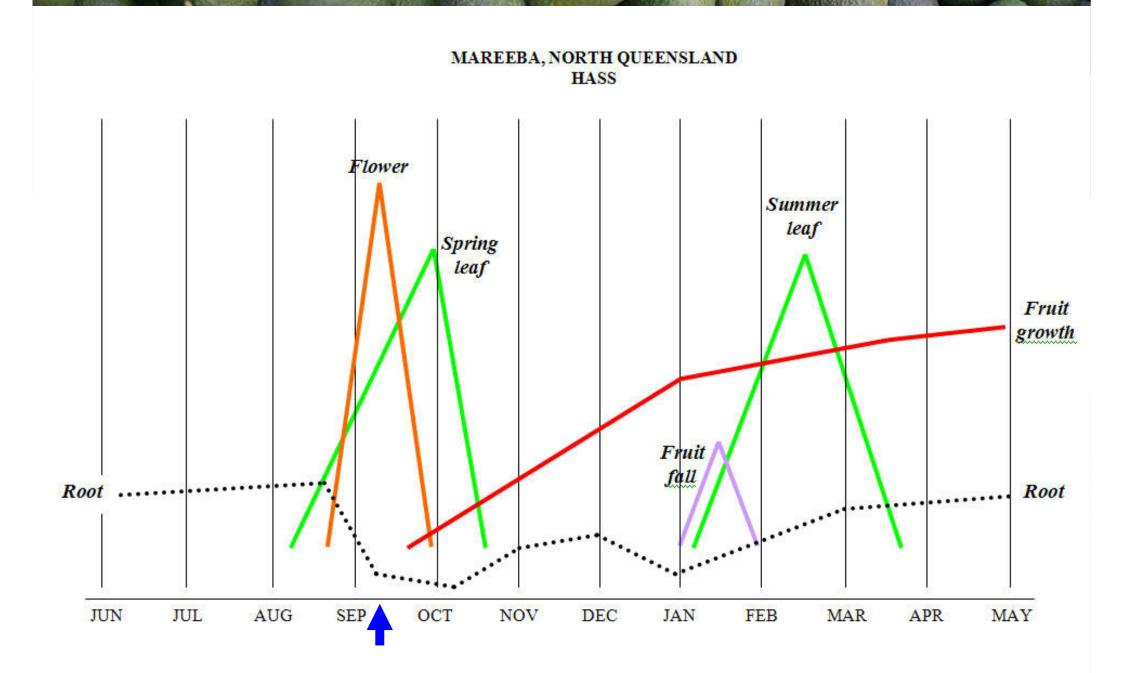
Sunny®



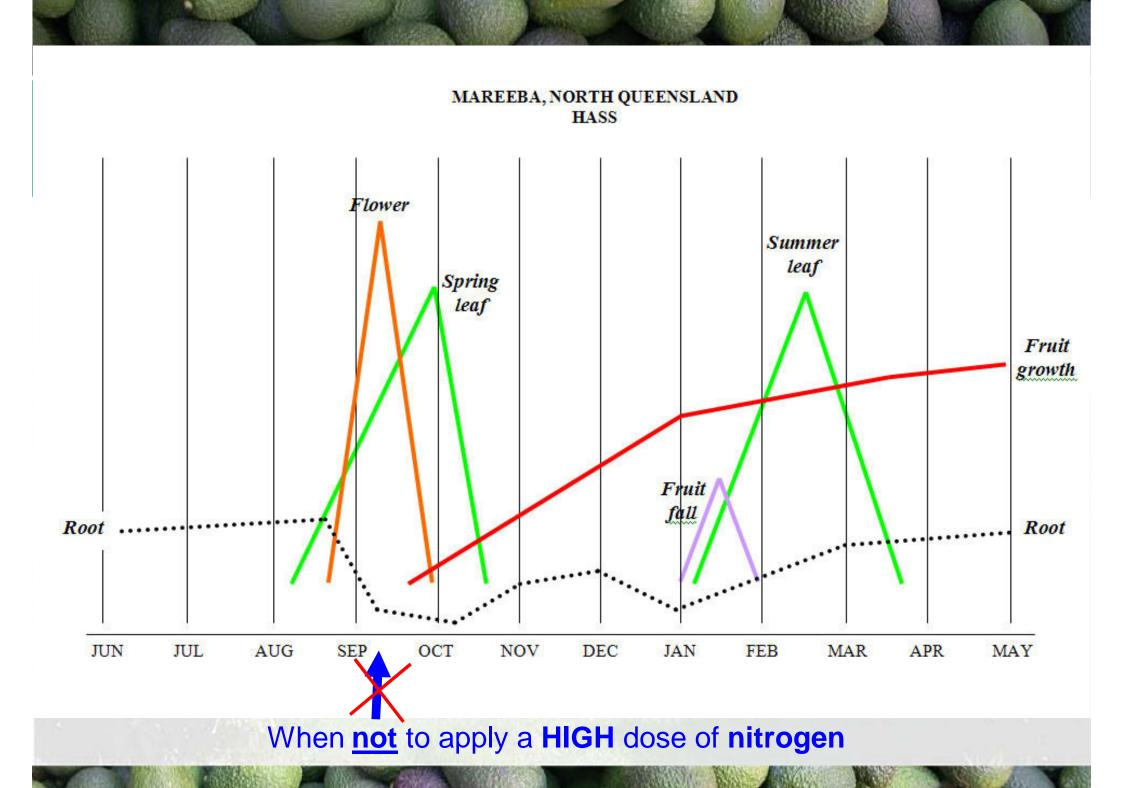




Dr. A. W. Whiley



Critical time to apply Sunny[®] (when 50% of the flowers on the tree have opened and before more than 10% of the spring shoots have begun to grow)





Grower Exercises 1

Where on the growth cycle would you pick as the most appropriate time(s) to apply the following:-

- •Water
- Phosphorous acid
- Calcium
- •Sunny® •Cincturing



- Minimal nitrogen (NZ?)
- Boron





Grower Exercises 2

Based on your knowledge of the growth cycle what does it mean for the tree when:-

- There is a frost winter, over flowering?
- The fruit is hung late before harvest?
 There are changes in the timing of phenological events?





Acknowledgements





Know-how for Horticulture™





